

# VIDOH 2020 COVID-19 Response Report date: June 05, 2020



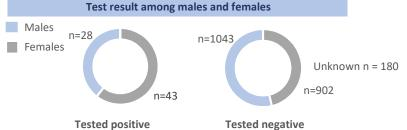
### **USVI Response Measures**

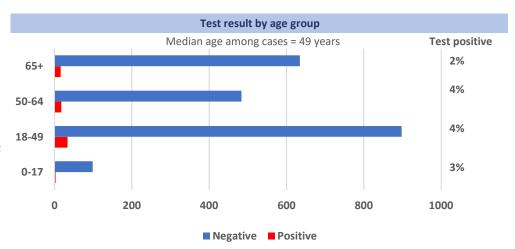
#### 1. Prevent, delay, and mitigate transmission:

Develop screening at ports of entry; provide best practices and guidance to organizations to reduce transmission; develop strategies for vulnerable populations.

- 2. Conduct surveillance: Inform the response based on epidemiologic data; liaise with healthcare sector to identify cases and define clinical and transmission characteristics; operate epi hotline; track persons under investigation; perform contact tracing of cases; conduct follow-up sampling of cases; coordinate with lab.
- **3. Provide public health & safety messaging**: Develop communication strategy; build capacity with partners; provide daily report.
- **4. Provide medical guidance**: Provide Infection Prevention and Control guidance related to healthcare personnel and health systems; provide guidance to clinicians on treatment and management of patients.
- **5. Conduct lab testing**: Build laboratory testing capacity for VIDOH; explore external lab capacity; manage specimen collection and supplies.
- **6. Coordinate medical surge capacity**: Assess resource needs and inventory resources (equipment, staff); develop a health and medical staffing strategy: prepare resource requests for material aid and staff (federal partner, EMAC, etc); develop resource management, utilization, and prioritization plan.

#### **Testing Summary** 04-Jun 05-Jun Change since 04-Jun n=71 n=4 2200 2059 Total tested **1**41 Tested positive 71 71 **()** 0 Positive 1980 Tested negative 2125 **1**45 Negative Pending Pending tests 4 n=2125





## **Contact Numbers: Hotline**

Informational Hotline (non-medical 8am-8pm)
Hosted by VITEMA: 340-715-6843

Potential PUIs only 8am-10pm STX: (340) 712-6299 STT/STJ: (340) 776-1519

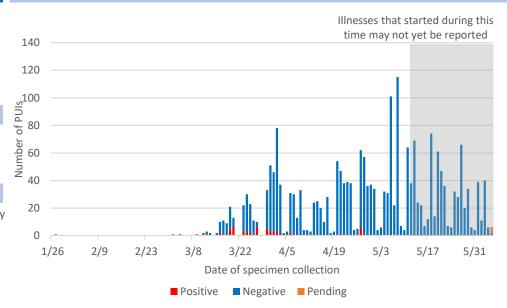
#### Calls volume to the hotline

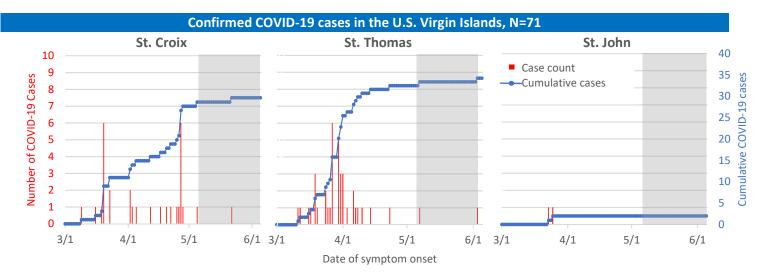
05-Jun	04-Jun	Change since 04-Jun
20	17	<b>A</b> 3

## Calls completed from March 5-Jun 05, 2020

2527 total calls, average of 27 per day

#### Sample collection dates of persons under investigation for COVID-19 in the U.S. Virgin Islands



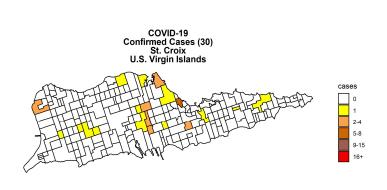


Current status of cases		
Active	3	
Recovered	62	
Fatality	6	

Risk factors for transmission		
Community transmission	18	
Close contact	28	
Travel	25	
Under investigation	0	

Clinical symptoms	n	%
Cough	47	66%
Fever*	43	61%
Shortness of breath	25	35%

<sup>\*</sup>Subjective fever or measured temp ≥100.4°F



St. Croix			
	05-Jun	04-Jun	Change since 04-Jun
Positive	30	30	• 0
Negative	1242	1178	<b>▲</b> 64
Pending	0	2	▼ -2

Risk factors for transmission		
Community transmission	3	
Close contact	14	
Travel	13	
Under investigation	0	

COVID-19 Confirmed Cases (39) St. Thomas U.S. Virgin Islands	
	cases 0 1 2-4 5-8 9-15 16+

St. Thomas & Water Island			
	05-Jun	04-Jun	Change since 04-Jun
Positive	39	39	• 0
Negative	841	760	<b>▲</b> 81
Pending	4	6	▼ -2

Risk factors for transmission		
Community transmission	15	
Close contact	14	
Travel	10	
Under investigation	0	

COVID-19 Confirmed Cases (2) St. John U.S. Virgin Islands	
	cases 0 1 2-4 5-8 9-15 16+

St. John			
	05-Jun	04-Jun	Change since 04-Jun
Positive	2	2	• 0
Negative	42	42	• 0
Pending	0	0	• 0

Risk factors for transmission		
Community transmission	0	
Close contact	0	
Travel	2	
Under investigation	0	