

VIDOH 2020 COVID-19 Response Report date: June 06, 2020

Tested positive



USVI Response Measures

1. Prevent, delay, and mitigate transmission:

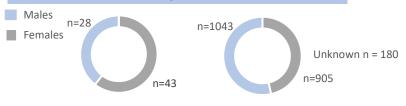
Develop screening at ports of entry; provide best practices and guidance to organizations to reduce transmission; develop strategies for vulnerable populations.

- 2. Conduct surveillance: Inform the response based on epidemiologic data; liaise with healthcare sector to identify cases and define clinical and transmission characteristics; operate epi hotline; track persons under investigation; perform contact tracing of cases; conduct follow-up sampling of cases; coordinate with lab.
- **3. Provide public health & safety messaging**: Develop communication strategy; build capacity with partners; provide daily report.
- **4. Provide medical guidance**: Provide Infection Prevention and Control guidance related to healthcare personnel and health systems; provide guidance to clinicians on treatment and management of patients.
- **5. Conduct lab testing**: Build laboratory testing capacity for VIDOH; explore external lab capacity; manage specimen collection and supplies.
- **6. Coordinate medical surge capacity**: Assess resource needs and inventory resources (equipment, staff); develop a health and medical staffing strategy: prepare resource requests for material aid and staff (federal partner, EMAC, etc); develop resource management, utilization, and prioritization plan.

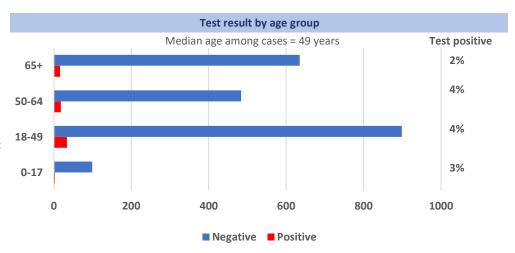
Testing Summary

| | 06-Jun | 05-Jun | Change since (|)5-Jun | 71 |
|-----------------|--------|--------|----------------|----------|----------|
| Total tested | 2201 | 2200 | 1 | | n=2 n=71 |
| Tested positive | 71 | 71 | () 0 | Positive | |
| Tested negative | 2128 | 2125 | A 3 | Negative | |
| Pending tests | 2 | 4 | ▼ -2 | Pending | n=2128 |

Test result among males and females



Tested negative



Contact Numbers: Hotline

Informational Hotline (non-medical 8am-8pm) Hosted by VITEMA: 340-715-6843

> Potential PUIs only 8am-10pm STX: (340) 712-6299 STT/STJ: (340) 776-1519

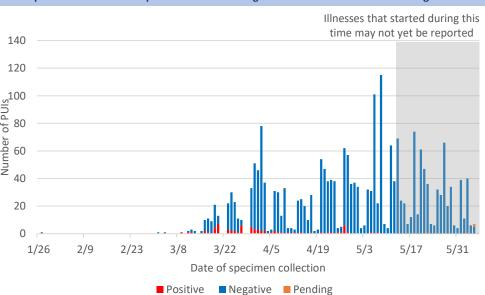
Calls volume to the hotline

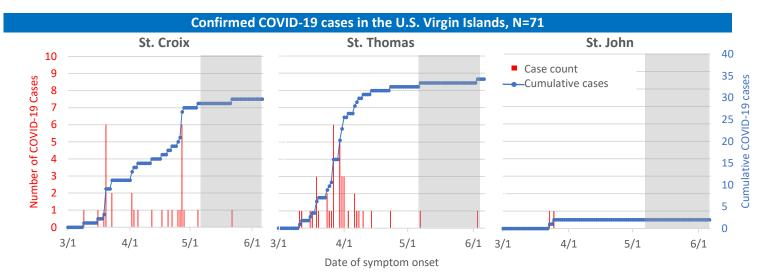
| 06-Jun | 05-Jun | Change since 05-Jun |
|--------|--------|---------------------|
| 7 | 20 | ▼ -13 |

Calls completed from March 5-Jun 06, 2020

2534 total calls, average of 27 per day

Sample collection dates of persons under investigation for COVID-19 in the U.S. Virgin Islands



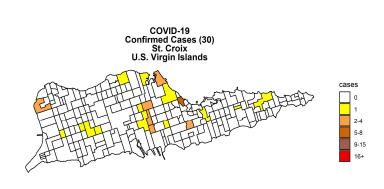


| Current status of cases | | |
|-------------------------|----|--|
| Active | 3 | |
| Recovered | 62 | |
| Fatality | 6 | |

| Risk factors for transmission | | |
|-------------------------------|----|--|
| Community transmission | 18 | |
| Close contact | 28 | |
| Travel | 25 | |
| Under investigation | 0 | |

| Clinical symptoms | n | % |
|---------------------|----|-----|
| Cough | 47 | 66% |
| Fever* | 43 | 61% |
| Shortness of breath | 25 | 35% |

^{*}Subjective fever or measured temp ≥100.4°F



| St. Croix | | | | |
|-----------|--------|--------|---------------------|--|
| | 06-Jun | 05-Jun | Change since 05-Jun | |
| Positive | 30 | 30 | • 0 | |
| Negative | 1242 | 1242 | • 0 | |
| Pending | 1 | 0 | 1 | |

| Risk factors for transmission | | |
|-------------------------------|----|--|
| Community transmission | 3 | |
| Close contact | 14 | |
| Travel | 13 | |
| Under investigation | 0 | |

| COVID-19 Confirmed Cases (39) St. Thomas U.S. Virgin Islands | |
|-----------------------------------------------------------------------|----------------------------|
| | cases 0 1 2-4 5-8 9-15 16+ |

| St. Thomas & Water Island | | | | | |
|---------------------------|--------|--------|---------------------|--|--|
| | 06-Jun | 05-Jun | Change since 05-Jun | | |
| Positive | 39 | 39 | • 0 | | |
| Negative | 844 | 841 | A 3 | | |
| Pending | 1 | 4 | ▼ -3 | | |

| Risk factors for transmission | | |
|-------------------------------|----|--|
| Community transmission | 15 | |
| Close contact | 14 | |
| Travel | 10 | |
| Under investigation | 0 | |

| COVID-19 Confirmed Cases (2) St. John U.S. Virgin Islands | |
|--------------------------------------------------------------------|----------------------------|
| | cases 0 1 2-4 5-8 9-15 16+ |

| St. John | | | | |
|----------|--------|--------|---------------------|--|
| | 06-Jun | 05-Jun | Change since 05-Jun | |
| Positive | 2 | 2 | • 0 | |
| Negative | 42 | 42 | • 0 | |
| Pending | 0 | 0 | • 0 | |

| Risk factors for transmission | |
|-------------------------------|---|
| Community transmission | 0 |
| Close contact | 0 |
| Travel | 2 |
| Under investigation | 0 |